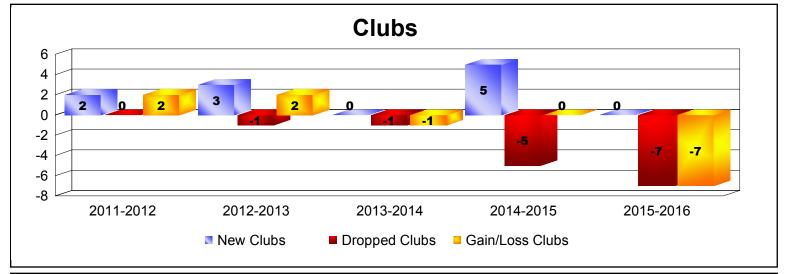
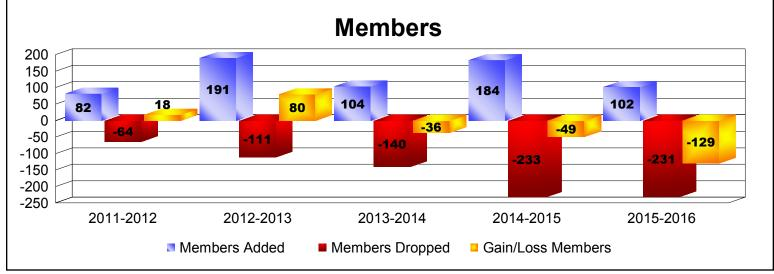
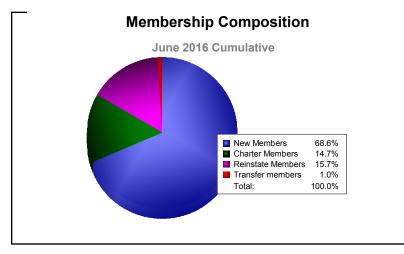
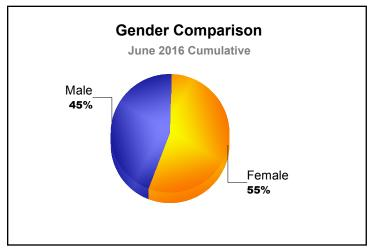
District 416 As of June 2016 Cumulative

Year	New Clubs	Dropped Clubs	Gain/ Loss Clubs	New Members	Charter Members	Reinstate Members	Transfer Members	Total Member Added	Total Members Dropped	Gain/ Loss Members
2011-2012	2	0	2	35	45	2	0	82	-64	18
2012-2013	3	-1	2	112	73	1	5	191	-111	80
2013-2014	0	-1	-1	97	1	6	0	104	-140	-36
2014-2015	5	-5	0	69	108	4	3	184	-233	-49
2015-2016	0	-7	-7	70	15	16	1	102	-231	-129
Average	2	-3	-1	77	48	6	2	133	-156	-23









MBR0065 Page 1 of 1 9/15/2016 10:45:39AM